# Reliable

# Model RFB RASCOFLEX® Sprinkler Connections

cULus Listed, FM Approved

## **Product Description**

RASCOFLEX® Sprinkler Connections are intended to connect a branch line to a sprinkler using a flexible stainless steel hose assembly. RASCOFLEX® Sprinkler Connections are suitable for use in suspended and hard ceiling applications such as T-Bar ceiling grids, wood, metal stud, or hat furring channel hard lid ceilings. Every package contains one (1) fully assembled stainless steel flexible sprinkler system complete with hose, branch line connection, and sprinkler connection, as well as the preassembled bracket assembly to attach to the ceiling.

RASCOFLEX® Sprinkler Connections are designed for use in hydraulically calculated wet, preaction, or dry sprinkler systems per NFPA 13, 13R, 13D, and FM Global Loss Prevention Data Sheets.

Technical Data	Table A			
Maximum Wo	rking Pressure	FM: 200 psi (13.8 bar) UL: 175 psi (12.1 bar)		
Maximum Work	ing Temperature	300°F (149°C)		
Connections	Inlet/Branch Line	1" NPT		
Connections	Outlet/Reducer	1/2" or 3/4" NPT		
	Allowable g Radius	UL: 3" (76 mm) FM: 7" (178 mm)		
Maximum Nu	mber of Bends	See Friction Loss Chart		
Maximum	1/2" Outlet	5.6 (80 metric)		
K-Factor	3/4" Outlet	3/4" Outlet 14.0 (200 metric		

#### **Maintenance**

RASCOFLEX® Sprinkler Connections should be inspected and the sprinkler system maintained in accordance with NFPA 25, as well as the requirements of any Authorities Having Jurisdiction.

#### **Patents**

RASCOFLEX® Sprinkler Connections may be covered by one or more of the following US Patent Nos. 10,173,088 and 10,328,296.

# **Listings and Approvals**

FM Approved Class No. 1637 (FM)
UL Listed and UL Certified for Canada to ANSI/UL 2443 (cULus)



RASCOFLEX® Sprinkler Connections

## **Ordering Information**

#### Specify:

#### Model Name

• Model RFB

#### Nominal Hose Length

- 24" (610 mm)
- 31" (790 mm)
- 40" (1015 mm)
- 48" (1220 mm)
- 60" 1525 mm)
- 72" (1830 mm)

Reducer Outlet: 1/2" NPT or 3/4" NPT

#### Reducer Type

#### Standard:

- 6-1/8" (155 mm) straight Optional:
- 4-5/16" (110 mm) straight
- 5-5/16" (135 mm) straight
- 11-3/4" (300 mm) straight
- 5-5/8" (143 mm) elbow
- 7-3/8" (187 mm) elbow

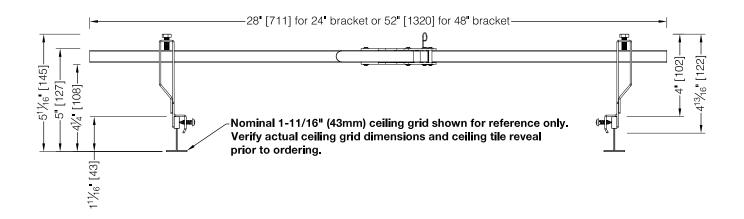
#### **Bracket Assembly Length**

- 24" (610 mm) standard
- 48" (1220 mm) optional

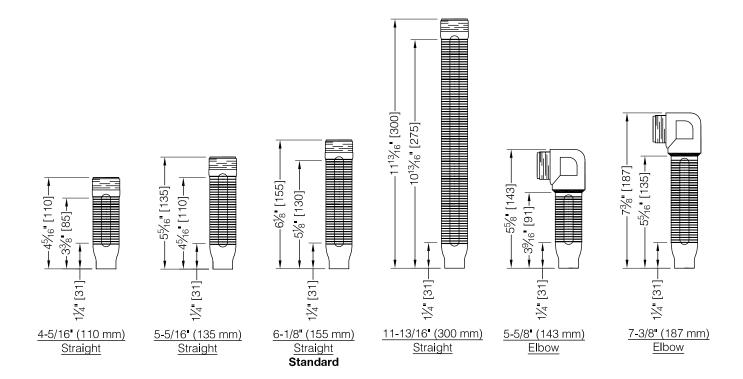
#### Accessories

See Table F

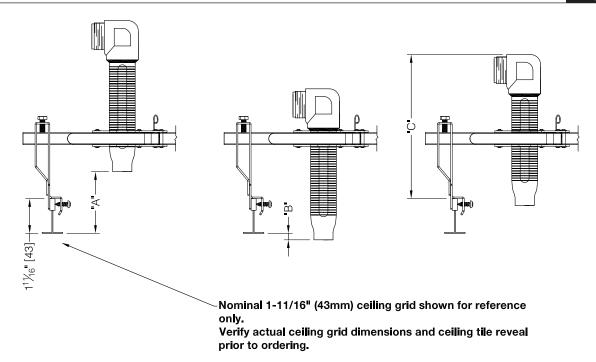
Bracket Dimensions Figure 1



Reducer Dimensions Figure 2



**Installation Dimensions** Figure 3



Minimum and Maximum Face of Fitting to Bottom of Ceiling Grid for Each Reducer						Table B
Fitting Distance	6-1/8" (155mm) Straight Standard	4-5/16" (110mm) Straight	5-5/16" (135mm) Straight	11-13/16" (300mm) Straight	5-5/8" (143mm) Elbow	7-3/8" (187mm) Elbow
Max. Face of Fitting Distance Above Bottom of Ceiling Grid	3" (77mm)	3" (7mm)	3" (7mm)	3" (7mm)	3" (7mm)	3" (7mm)
Max. Face of Fitting Distance from Bottom of Ceiling Grid	1/8" (3mm) below	1-5/8" (42mm) above	11/16" (17mm) above	6-3/8" (148mm) below	1-7/16" (36mm) above	5/16" (60mm) below

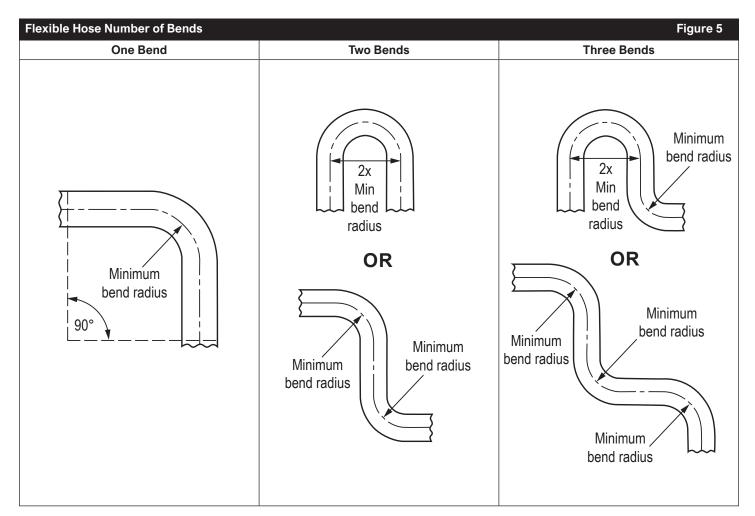
Note: Based on 1-11/16" (43mm) tall ceiling grid.

g. 3 Dimension C - Clearance Above Ceiling Required at Max. Sprinkler Recess				
Recessed Escutcheon or	Reducer			
Concealed/Flush Sprinkler	5-5/8" (143mm) Elbow	7-3/8" (187mm) Elbow		
F1 recessed escutcheon	NC	5-5/8" (144mm)		
F2 or FV recessed escutcheon	NC	5-3/8" (138mm)		
FP recessed escutcheon	NC	6-1/4" (160mm)		
CCP conical concealed cover plate	NC	6-1/4" (160mm)		
G4 series concealed sprinklers	5-5/8" (144mm)	7-3/8" (188mm)		
G5 series concealed sprinklers	5-1/4" (134mm)	7" (179mm)		
RFC series concealed sprinklers	5-1/4" (134mm)	7" (179mm)		
XL commercial flush sprinkler with flat escutcheon	4-7/8" (125mm)	6-5/8" (169mm)		
XL commercial flush sprinkler with conical escutcheon	4-3/8" (112mm)	6-1/8" (157mm)		

**Note:** NC - Reducer not compatible with sprinkler adjustment range. Based on 1-11/16" (43mm) tall ceiling grid and flush ceiling tile.



Materials			Figu
Number	Item Description	Material	
1	Flexible Hose/Bellow	AISI Type 304 Stainless Steel	
2	Isolation Ring	Nylon 66	<b>5 0 0</b>
3	Gasket	EPDM	8
4	Nut	Zinc Plated Carbon Steel	2
5	Branch Line Nipple (1")	Zinc Plated Carbon Steel	
6	Reducer	Zinc Plated Carbon Steel	3/=
7	Braid	AISI Type 304 Stainless Steel	
8	Welded Collar Fitting	AISI Type 304 Stainless Steel	
-	Bar Stock	Zinc Plated SGCC Steel	6
-	Brackets: Center and Side	Zinc Plated SPCC Steel	



Do NOT install the RASCOFLEX™ straight. Some flexibility in the form of an allowable bend (or bends) must be provided.





cULus Friction Loss Data Table D

Nominal Length of Flexible	Reducer		Maximum Sprinkler	Maximum Number of	Equivalent Length of 1" (33.7mm)
Hose in (mm)	NPT Threads	Туре	K-Factor gpm/psi <sup>1/2</sup> (lpm/bar <sup>1/2</sup> )	90° Bends at 3" (76mm) Bend Radius	Sch. 40 Pipe (C=120), ft (m)
24	1/2	Straight	5.6 (80)	2	10 (3)
(610)	3/4	Straight	14.0 (200)	2	13 (4)
31	1/2	Straight	5.6 (80)	3	14 (4.3)
(790)	3/4	Straight	14.0 (200)	3	16 (4.9)
40	1/2	Straight	5.6 (80)	4	21 (6.4)
(1015)	3/4	Straight	14.0 (200)	4	23 (7)
48 (1220)	1/2	Straight	5.6 (80)	4	24 (7.3)
	3/4	Straight	14.0 (200)	4	26 (7.9)
60 (1525)	1/2	Straight	5.6 (80)	4	25 (7.6)
	3/4	Straight	14.0 (200)	4	30 (9.1)
72 (1830)	1/2	Straight	5.6 (80)	5	36 (11)
	3/4	Straight	14.0 (200)	5	33 (10.1)

#### **UL Notes:**

- 1. Available data for use with 6.1" straight reducers.
- 2. Sprinkler K-Factor: 5.6 (80 metric) for 1/2-inch reducer and 14.0 (200 metric) for 3/4-inch reducer.
- 3. RASCOFLEX® Sprinkler Connections have been tested and approved by Underwriter's Laboratories, Inc. for use in wet, preaction, and dry sprinkler systems per NFPA 13, 13D, 13R and UL2443.

#### Note:

All Reliable RASCOFlex products may be painted provided the paint is compatible with the following materials of construction:

- Stainless steel
- · Zinc-plated carbon steel
- Ductile iron

Care should be taken to ensure that the sprinkler and associated escutcheon or cover plate are not painted. Additionally, care should be taken to avoid painting over any manufacturer or product identifying markings or tags on the flexible drop. No paint of any kind should be applied to threads or components / surfaces that comprise a pressure-containing seal.





#### **FM Friction Loss Data**

Table E Maximum Maximum **Nominal Equivalent Length** Reducer **Sprinkler** Number of Length of Flexible of 1" (33.7mm) K-Factor 90° Bends at 7" Hose Sch. 40 Pipe gpm/psi<sup>1/2</sup> 178mm) **NPT Threads Type** in (mm) (C=120), ft (m) **Bend Radius** (lpm/bar<sup>1/2</sup>) 1/2 Straight 5.6 (80) 1 9.7 (2.9) 0 1/2 90° Elbow 5.6 (80) 11.5 (3.5) 8.0 (115) 1 9.9 (3) 3/4 Straight 11.2 (160) 1 9.8 (2.9) 24 (610)1 9.6 (2.9) 14.0 (200) 0 10.2 (3.1) 8.0 (115) 3/4 90° Elbow 11.2 (160) 0 10 (3) 0 14.0 (200) 9.8 (2.9) 2 1/2 Straight 5.6 (80) 12.4 (3.8) 2 1/2 90° Elbow 5.6 (80) 15.8 (4.8) 2 13.7 (4.1) 8.0 (115) 2 3/4 12.9 (3.9) Straight 11.2 (160) 31 (790)2 14.0 (200) 12.2 (3.7) 2 8.0 (115) 14.5 (4.4) 3/4 90° Elbow 2 13.7 (4.1) 11.2 (160) 2 14.0 (200) 13 (3.9) 2 5.6 (80) 15.9 (4.8) 1/2 Straight 1/2 90° Elbow 5.6 (80) 2 21.6 (6.6) 2 18.5 (5.6) 8.0 (115) 2 3/4 Straight 11.2 (160) 17.4 (5.3) 40 (1015)2 14.0 (200) 16.3 (4.9) 2 8.0 (115) 20 (6) 3/4 90° Elbow 2 18.9 (5.7) 11.2 (160) 2 14.0 (200) 20 (6) 3 1/2 Straight 5.6 (80) 19.0 (5.8) 1/2 90° Elbow 5.6 (80) 3 25.9 (7.9) 3 22.7 (6.9) 8.0 (115) 3 3/4 Straight 11.2 (160) 21.5 (6.5) 48 (1220)3 14.0 (200) 20.5 (6.2) 8.0 (115) 3 24.8 (7.5) 3 3/4 90° Elbow 23.6 (7.2) 11.2 (160) 3 14.0 (200) 22.6 (6.8)



#### **FM Friction Loss Data (cont.)**

Table E

Nominal Length of Flexible Hose in (mm)	Reducer		Maximum Sprinkler K-Factor	Maximum Number of 90° Bends at 7"	Equivalent Length of 1" (33.7mm)
	NPT Threads	Туре	gpm/psi <sup>1/2</sup> (lpm/bar <sup>1/2</sup> )	(178mm) Bend Radius	Sch. 40 Pipe (C=120), ft (m)
	1/2	Straight	5.6 (80)	4	23.7 (7.2)
	1/2	90° Elbow	5.6 (80)	4	33.1 (10)
	3/4	Straight	8.0 (115)	4	29.1 (8.8)
60			11.2 (160)	4	28 (8.5)
(1525)			14.0 (200)	4	27 (8.2)
	3/4		8.0 (115)	4	32.2 (9.8)
		90° Elbow	11.2 (160)	4	31.1 (9.5)
			14.0 (200)	4	30 (9.1)
	1/2	Straight	5.6 (80)	4	28.4 (8.6)
	1/2	90° Elbow	5.6 (80)	4	40.4 (12.3)
	3/4		8.0 (115)	4	35.5 (10.8)
72		Straight	11.2 (160)	4	34.3 (10.4)
(1830)			14.0 (200)	4	33.2 (10.1)
	3/4 90° Elbow		8.0 (115)	4	39.5 (12)
		90° Elbow	11.2 (160)	4	38.3 (11.6)
		14.0 (200)	4	37.2 (11.3)	

#### FM Notes:

- 1. RASCOFLEX® Sprinkler Connections have been tested and approved by FM Approvals for use in wet, preaction, and dry sprinkler systems per FM data sheets 2-0, 2-5, and 2-8 per FM1637.
- 2. Maximum sprinkler K-Factor: 5.6 (80 metric) for 1/2-inch reducer and 14.0 (200 metric) for 3/4-inch reducer.
- 3. Differences in equivalent lengths are due to varying test methods, per FM 1637 standards.
- 4. Above data of friction loss for use with 6.1" straight reducers.

Accessories List Table F



5-5/8" (143mm) Elbow Reducer-Short

1/2": 7M99003303 3/4": 7M99003305



7-3/8" (187mm) Elbow Reducer-Long

1/2": 7M99003302 3/4": 7M99003304



4-5/16" (110mm) Straight Reducer

1/2": 7M99003306 3/4": 7M99003325



5-5/16" (135mm) Straight Reducer

1/2": 7M99003307 3/4": 7M99003326



Replacement 6-1/8" (155mm) Standard Straight Reducer

1/2": 7M99003308 3/4": 7M99003327



11-13/16" (300mm) Straight Reducer

1/2": 7M99003309 3/4": 7M99003328



Hat Channel End Bracket- Short 3" (76mm) 7M99003310



Hat Channel End Bracket- Long 3-3/4" (95mm) 7M99003311



Metal Stud End Bracket-Short 1-1/2" (38mm) 7M99003312



Metal Stud End Bracket- Long 2-1/16" (53mm) 7M99003313



T-Bar End Bracket-Short 2-5/8" (68mm) 7M99003314



T-Bar End Bracket-Long 4-1/8" (105mm) 7M99003316



Wood Beam Stud End Bracket 7M99003317



Replacement Center Bracket 7M99003321



3" (76 mm) Bend Radius Indicator 7M99004179



Replacement
1" NPT Inlet Adapter
7M99003322



#2 Square Drive Bit 7M99004539



Replacement Gasket 7M99004319





48" (1220mm) Bracket Assembly 7M99003301