

Model KFR80 Series Sprinklers

Quick-response, Standard Spray Fusible Link Sprinklers

K8.0 (115 metric) cULus, FM, VdS, CE, UKCA

Product Description

Model KFR80 series sprinklers are standard spray, guick-response sprinklers with a fusible link operating element. The sprinklers are cULus Listed and FM Approved. See Table C for available finishes. All KFR80 sprinklers have a nominal K-factor of 8.0 (115 metric).

Model KFR80 series sprinklers are available in Ordinary (165°F [74°C]) or Intermediate (212°F [100°C]) temperature classification. Model KFR80 Pendent sprinklers are available with Model F1, Model F2, or Model FP recessed escutcheons.

Application

Model KFR80 series sprinklers are listed and approved for installation in accordance with NFPA 13 and FM Loss Prevention Data Sheets. Follow requirements of NFPA 13 for Quick-response Standard Spray Sprinklers when installing Model KFR80 series sprinklers. FM Approvals classifies Model KFR80 sprinklers as K8.0 QR Non-storage and K8.0 QR In-rack Storage sprinklers.

Installation

Model KFR80 series sprinklers must be installed in accordance with the requirements of NFPA 13 or FM Property Loss Prevention Data Sheets. The Model F1, F2, and FP escutcheons are the only recessed escutcheons listed and approved for use with Model KFR80 Pendent sprinklers. The use of any other recessed escutcheon will void all approvals and warranties. Do not install Model FP escutcheons in ceilings that are positively pressurized with respect to the occupied space below.

Use only the Model W2 sprinkler wrench for installing Model KFR80 series pendent and upright sprinklers, and use only the Model W1 wrench for installing Model KFR80 series recessed pendent sprinklers. Model KFR series sprinklers with F series guards or guards/water shields may be installed as an assembly using the Model W14 wrench. The use of wrenches other than those specified may damage these sprinklers.

Recommended installation torque is 14-20 ft-lbs (19 - 27 N·m). Do not tighten sprinklers over the maximum recommended torque. Exceeding the maximum recommended torgue may cause leakage or impairment of the sprinklers.

Important! Reliable fire sprinklers must be handled, stored, and installed in accordance with the guidelines in Caution Sheet 310 and this bulletin. Failure to follow these instructions may result in unintended operation or nonoperation of the fire protection system.





Model KFR80 Pendent

Model KFR80 Upright

Listings & Approvals

Listed by Underwriters Laboratories, Inc. and UL Certified for Canada (cULus)

Sprinklers, Automatic and Open (VNIV)

FM Approved (FM)

- K8.0 QR Non-storage
- K8.0 QR In-rack Storage

UKCA

0832-UKCA-CPR-S5045

VdS

G 422045

CE

0786-CPR-40339

Model KFR Series Sprinkler Summary							
Sprinkler Model	Orientation	Listing or Approval	Max. Working Pressure psi (bar)	Iden	orinkler htification hber (SIN)		
KFR80 Pendent	Pendent	cULus	250 (17.2)	RA5412	AE410		
		FM, VdS, CE, UKCA	175 (12)				
KFR80 Upright	Upright	cULus	250 (17.2)	RA5422			
KFR80 Upright Intermediate		FM, VdS, CE, UKCA	175 (12)	1 1/4/34/2/2	AJ422		

Model KFR80 Pendent sprinkler

SIN RA5412

Technical Specifications

Style: Pendent or Recessed Pendent Threads: 3/4" NPT or ISO 7-1 R3/4 Nominal K-Factor: 8.0 (115 metric) Max. Working Pressure:

cULus: 250 psi (17.2 bar)

FM: 175 psi (12 bar)

Material Specifications

Thermal Sensor: Beryllium Nickel Strut and Lever: Stainless Steel Roto-clip: Stainless Steel Sprinkler Frame: Brass Alloy Cap: Bronze Alloy Sealing Washer: Nickel with PTFE Load Screw: Copper Alloy Deflector: Brass Alloy

Sprinkler Wrenches

Model W2 (pendent) Model W1 (recessed) Model W14 (with guard installed)

Listings and Approvals

cULus Listed FM Approved VdS (G 422045) CE (0786-CPR-40339) UKCA

Sprinkler Finishes

(See Table C)

Sensitivity Quick-response

Temperature Ratings 165°F (74°C), Gray Link

212°F (100°C), White Link **Recessed Escutcheons**

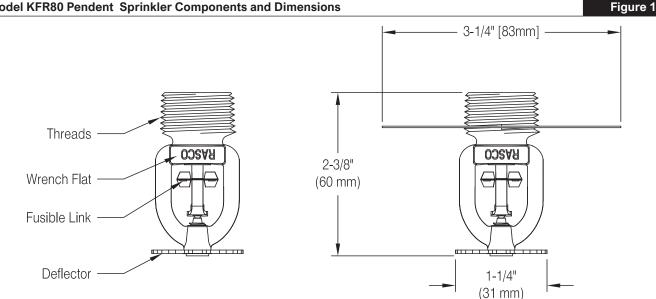
Model F1 Model F2 Model FP

Guards/Water Shields

F-7 Guard (cULus) F-2 Guard (FM) F-8 Guard/Water Shield (cULus) F-6 Guard/Water Shield (FM) S-2 Water Shield (cULus, FM)



Model KFR80 Pendent Sprinkler Components and Dimensions



Shown with Optional S-2 Water Shield (Ordered Separately)

Model KFR80 Upright Sprinkler

Technical Specifications Style: Upright Threads: 3/4" NPT or ISO 7-1 R3/4 Sensitivity Nominal K-Factor: 8.0 (115 metric) Max. Working Pressure: cULus: 250 psi (17.2 bar) FM: 175 psi (12 bar) **Material Specifications** Thermal Sensor: Beryllium Nickel Strut and Lever: Stainless Steel Roto-clip: Stainless Steel Sprinkler Frame: Brass Alloy Cap: Bronze Alloy Sealing Washer: Nickel with PTFE Load Screw: Copper Alloy Deflector: Brass Alloy Sprinkler Wrench

Model W2 Model W14 (with guard installed)

Listings and Approvals

cULus Listed FM Approved VdS (G 422044) CE (0786-CPR-40340) UKĊA

Sprinkler Finishes

(See Table C)

Quick-response

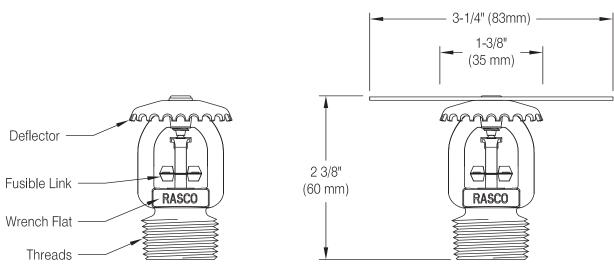
Temperature Ratings 165°F (74°C), Gray Link 212°F (100°C), White Link

Guards/Water Shields

F-1 Guard (cULus) F-2 Guard (FM) F-3 Guard/Water Shield (cULus, FM) Factory Installed Shield (cULus, FM)

Figure 2





Shown with Optional Factory Installed Water Shield (KFR80 Intermediate Upright)



Recessed Escutcheon Dimensions

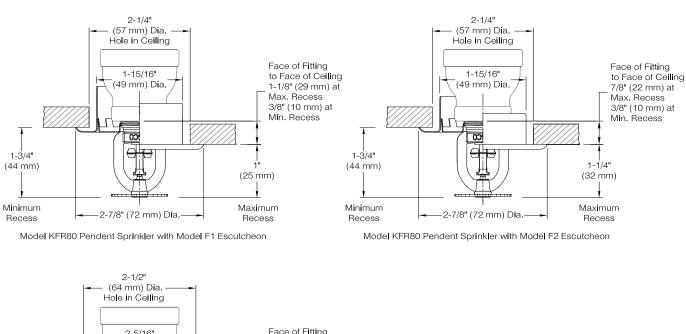
Туре	Adjustment Inch (mm)	Maximum Face of Fitting to Ceiling [*] Inch (mm)	Minimum Face of Fitting to Ceiling [*] Inch (mm)	Maximum Deflector Distance Below Ceiling Inch (mm)	Minimum Deflector Distance Below Ceiling Inch (mm)
F1	^{3/4} (19)	1-1/ ₈ (29)	^{3/8} (10)	1- ³ / ₄ (44)	1 (25)
F2	1/2 (12)	^{7/} 8 (22)	^{3/8} (10)	1 1-3/4 (44)	1-1/ ₄ (32)
FP	^{1/2} (12)	1-1/ ₂ (38)	1 (25)	1 (25)	1/2 (12)

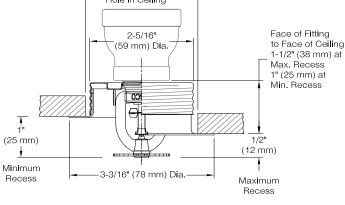
*Note: Face of fitting to ceiling dimensions are based on nominal thread make up. Verify dimensions based on fitting and thread sealing method prior to installation..

Recessed Escutcheon Diagrams

Figure 3

Table **B**





Model KFR80 Pendent Sprinkler with Model FP Escutcheon

Note: Model FP escutcheons shall not be used where pressure in the space above the ceiling is positive with respect to the pressure below the ceiling. Ensure the openings in the FP cup are unobstructed following installation.



Sprinklers & Escutcheons Finishes⁽¹⁾

Table C

Stan	dard Finishes	Special Application Finishes		
Sprinkler	F1, F2 and FP ⁽²⁾ Escutcheons	Sprinkler	F1, F2 and FP ⁽²⁾ Escutcheons	
Bronze	Brass	Bright Brass	Bright Brass	
Chrome Plated	Chrome Plated	Satin Chrome	Satin Chrome	
White Polyester	White Polyester	Black Polyester	Black Polyester	
		Custom Color Polyester	Custom Color Polyester	

Notes:

- 1. Paint or any other coating applied over the factory finish will void all approvals and warranties.
- 2. The Model FP escutcheon assembly consists of an unfinished galvanized cup with a finished escutcheon ring.



Maintenance

Reliable Model KFR80 series sprinklers should be inspected and the sprinkler system maintained in accordance with NFPA 25, as well as the requirements of any Authorities Having Jurisdiction.

Prior to installation, sprinklers should remain in the original cartons and packaging until used. This will minimize the potential for damage to sprinklers that could cause improper operation or nonoperation.

Do not clean sprinklers with soap and water, ammonia liquid or any other cleaning fluids. Remove dust by gentle vacuuming without touching the sprinkler.

Replace any sprinkler which has been painted (other than factory applied). A stock of spare sprinklers should be maintained to allow quick replacement of damaged or operated sprinklers.

Failure to properly maintain sprinklers may result in inadvertent operation or non-operation during a fire event.

Guarantee

For the Reliable Automatic Sprinkler Co., Inc. guarantee, terms, and conditions, visit www.reliablesprinkler.com.

Ordering Information

Specify the following when ordering.

Sprinkler

- Model (KFR80 Pendent, KFR80 Upright, or KFR80 Intermediate Upright)
- Temperature Rating [165°F (74°C) or 212°F (100°C)]
- Threads (3/4" NPT or ISO 7-1 R3/4)
- Finish (See Table C)

Escutcheon

- Type (None, F1, F2, or FP)
- Finish (See Table C)

Guards/Water Shields

• See sprinkler information pages in this bulletin

Sprinkler Wrench

- W2 (Pendent, Upright)
- W1 (Recessed)
- W14 (with guard installed)

