

Model F3QR56 Series Quick-Response Dry Sprinkler

K-factor 5.6 (80 metric)

Features

- Various trim options available
- Sprinklers and trim available in a wide variety of standard and special application finishes
- Listed corrosion resistant combinations of sprinkler and trim available

Product Description

Model F3QR56 dry sprinklers are Quick-Response, standard coverage sprinklers with a nominal K-factor of 5.6 (80 metric). Available in pendent, horizontal sidewall, and upright configurations, Model F3QR56 dry sprinklers utilize a 3mm glass bulb ordinary, intermediate, or high temperature classification operating element.

Model F3QR56 dry sprinklers are intended for installation on wet pipe, dry pipe, or preaction systems in accordance with NFPA 13, FM Property Loss Prevention Data Sheets, or other applicable installation standards.

Model F3QR56 dry sprinklers are available in a variety of trim options and finish combinations as shown on the following pages. The Reliable escutcheons and cover plates shown are the only escutcheons and cover plates listed for use with the sprinkler. The use of any other escutcheon or cover plate will void all guarantees, warranty, listing, and approvals.

Standard inlet fitting threads are 1" NPT or ISO7-R1 threads. An inlet fitting with 3/4" NPT or ISO7-R3/4 threads (cULus listed only) is also available for select sprinklers for replacement of existing sprinklers.

Table A provides a basic summary of Model F3QR56 dry sprinklers. Additional technical information is provided on the following individual sprinkler pages.













(**Note**: not all versions of sprinkler shown, please see pages 2 through 13)

Sprinkler Summary

oprimiter outliniary				lable A
Model	K-Factor gpm/psi ^{1/2} (lpm/bar ^{1/2})	Approvals*	Max. Working Pressure psi (bar)	Sprinkler Identification Number (SIN)
F3QR56 Dry Pendent	5.6 (80)	cULus, FM	175 (12.0) cULus 250 (17.2)	R5714
F3QR56 Dry Horizontal Sidewall	5.6 (80)	cULus, FM	175 (12.0) cULus 250 (17.2)	R5734
F3QR56 Dry Upright	5.6 (80)	cULus	175 (12.0)	R5724

^{*}Note: Approvals may not apply to all trim, inlet thread, temperature, and/or finish combinations. See pages 2-11 for additional technical information.

Model F3QR56 Dry Pendent: Standard Escutcheon - SIN R5714

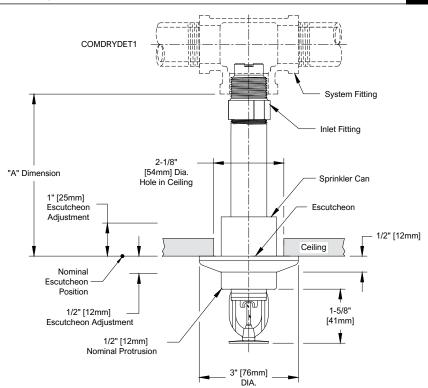
Model Foundation Statistical Control 14					Table B
"A" Dimension in (mm)	Temperature Classification	Temperature Rating °F (°C)	Glass Bulb Color	Approvals	Sprinkler Guard
2" to 48" (51mm to 1219mm) in 1/4" (6mm) increments for 1" connections or 2" to 36" (51mm to 914mm) in 1/4" (6mm) increments for 3/4" connections	Ordinary	155°F (68°C)	Red		
	lata and dista	175°F (79°C)	Yellow	cULus	
	Intermediate	200°F (93°C)	Green	FM	C-2
	High	286°F (141°C)	Blue		



Note: Standard inlet fitting threads are 1" NPT or ISO7-R1. Inlet fitting is also available with 3/4" NPT and ISO-R3/4 threads for replacement of existing sprinklers (cULus Listed only).

Model F3QR56 Dry Pendent Sprinkler: Standard Escutcheon





Note: ⊺	he sprinkler can p	orotrudes 1/	2" (12mr	n) when	escutcheon i	s in nominal position.	Escutcheon ad-
ju	stment provides -	1/2" (12mm) to +1" (25mm) "	'A" dimension	adjustment range.	

Finish Combinations: Standard Escutcheon				
Sprinkler	Escutcheon(2)(3)			
Bronze	Polished Stainless			
Bronze	Laquered Brass			
Chrome	Polished Stainless			
White Polyester(1)	White Polyester			
Black Polyester ⁽¹⁾	Black Polyester			
Custom Color Polyester ⁽¹⁾	Custom Color Polyester			
Electroless Nickel PTFE ⁽¹⁾⁽⁴⁾	Polished Stainless			

Notes:

- 1. UL Listed as Corrosion Resistant.
- 2. Escutcheons do not carry corrosion resistant listings.
- 3. Base material is 316 stainless steel unless noted.

Table B

Model F3QR56 Dry Pendent: HB Escutcheon - SIN R5714

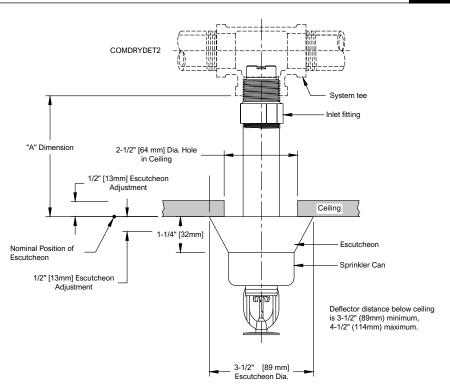
model regited big re-	2 Style machine 112 200 at the 111					
"A" Dimension in (mm)	Temperature Classification	Temperature Rating F (C)	Glass Bulb Color	Approvals	Sprinkler Guard	
914mm) in 1/4" (6mm) increments for 3/4"	Ordinary	155°F (68°C)	Red			
	latormodiato	175°F (79°C)	Yellow	cULus	C-2	
	Intermediate	200°F (93°C)	Green	f FM	U-2	
connections	High	286°F (141°C)	Blue			



Note: Standard inlet fitting threads are 1" NPT or ISO7-R1. Inlet fitting is also available with 3/4" NPT and ISO-R3/4 threads for replacement of existing sprinklers (cULus Listed only).

Model F3QR56 Dry Pendent Sprinkler: HB Escutcheon

Figure 2



Note: The sprinkler can protrudes 11/4" when escutcheon is in nominal position.	Escutcheon adjustment
provides -½" (-12.7mm) to +½" (+12.7mm) "A" dimension adjustment range	

Finish Combinations: HB Escutcheon				
Sprinkler Escutcheon ⁽²⁾⁽³⁾				
Bronze	Chrome			
Chrome	Chrome			
White Polyester(1)	White Polyester			
Black Polyester(1)	Black Polyester			
Custom Color Polyester ⁽¹⁾	Custom Color Polyester			
Electroless Nickel PTFE(1)(4)	Stainless Steel			

Notes:

- UL Listed as Corrosion Resistant.
- 2. Escutcheons do not carry corrosion resistant listings.
- 3. Base material is cold rolled steel unless noted.

Table C

Model F3QR56 Dry Pendent: FP Escutcheon - SIN R5714

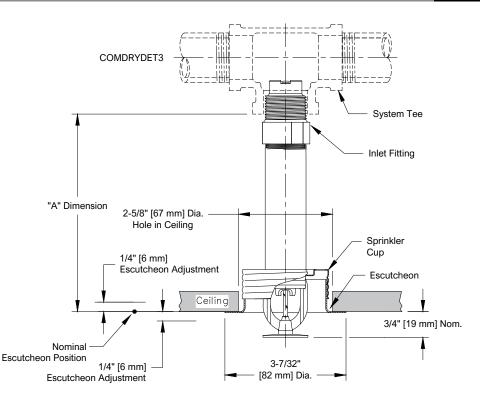
Moder 1 SQRSO Dry 1 endent. 11 Escutcheon - On RS7 14					
"A" Dimension in (mm)	Temperature Classification	Temperature Rating °F (°C)	Glass Bulb Color	Approvals	Sprinkler Guard
3 ¹ / ₂ " to 48" (89mm	Ordinary	155°F (68°C)	Red		
to 1219mm) in 1/4" (6mm) increments for 1" connections or 3½" to 36" (89mm to 914mm) in 1/4" (6mm) increments for 3/4" connections	Intermediate	175°F (79°C)	Yellow	cULus FM	N1/A
	memediale	200°F (93°C)	Green		N/A
	High	286°F (141°C)	Blue	cULus	



Note: Standard inlet fitting threads are 1" NPT or ISO7-R1. Inlet fitting is also available with 3/4" NPT and ISO-R3/4 threads for replacement of existing sprinklers (cULus Listed only).

Model F3QR56 Dry Pendent Sprinkler: FP Escutcheon

Figure 3



Note: Do not install the Model F3QR56 Dry Pendent sprinkler with the Model FP escutcheon in ceilings which have positive pressure in the space above.

Finish Combinations: FP Recessed				
Sprinkler ⁽¹⁾	Escutcheon(3)(4)			
Bronze	Brass			
Chrome	Chrome			
White Polyester ⁽²⁾	White Polyester			
Black Polyester(2)	Black Polyester			
Custom Color Polyester ⁽²⁾	Custom Color Polyester			
Electroless Nickel PTFE(2)(5)	Stainless Steel			

Notes:

- Cup for FP Recessed is unfinished galvanized steel except electroless nickel PTFE sprinklers which are provided with a stainless steel cup
- 2. UL Listed as Corrosion Resistant.
- 3. Escutcheons do not carry corrosion resistant listings.
- 4. Base material is cold rolled steel unless noted.

Table D

Model F3QR56 Dry Pendent: CCP Cover Plate - SIN R5714

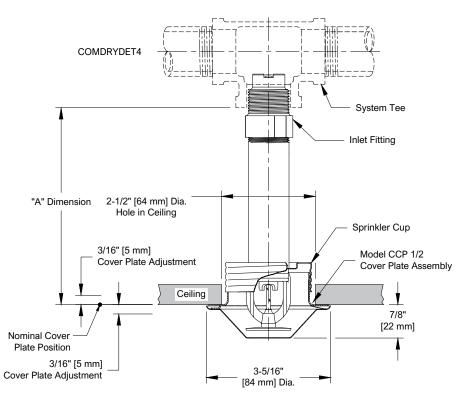
incustric City to the city of the city that city th					
"A" Dimension in (mm)	Temperature Classification	Temperature Rating F (C)	Glass Bulb Color	Approvals	Sprinkler Guard
31/2" to 48" (89mm to 1219mm) in 1/4" (6mm) increments for 1" connections or 31/2" to 36" (89mm to 914mm) in 1/4" (6mm) increments for 3/4" connections	Ordinary	155°F (68°C)	Red		
	Intermediate	175°F (79°C)	Yellow	cULus FM	N/A
	Intermediate	200°F (93°C)	Green		IVA
	High (See Caution)	286°F (141°C)	Blue	cULus	



Note: Standard inlet fitting threads are 1" NPT or ISO7-R1. Inlet fitting is also available with 3/4" NPT and ISO-R3/4 threads for replacement of existing sprinklers (cULus Listed only).

Model F3QR56 Dry Pendent Sprinkler: CCP Cover Plate

Figure 4



Note: Do not install the Model F3QR56 Dry Pendent sprinkler with the Model CCP cover plate in ceilings which have positive pressure in the space above.

Finish Combinations: CCP Concealed				
Sprinkler ⁽¹⁾ Cover Plate ⁽²⁾				
	White Polyester			
	Chrome Bright			
	Chrome Dull			
Bronze	Bright Brass			
	Unfinished Bronze			
	Black Plate			
	Custom Color			

Notes:

- . Cup for CCP Concealed is unfinished galvanized steel.
- 2. Cover plates do not carry corrosion resistant listings.

Table F

Caution: High temperature CCP sprinklers are provided with a 165°F (74°C) rated cover plate that is suitable for use where the ceiling temperature will not exceed 150°F (66°C). Do not use CCP style sprinklers where the ceiling temperature exceeds 150°F (66°C).

Model F3QR56 Dry Pendent: F1 Escutcheon - SIN R5714

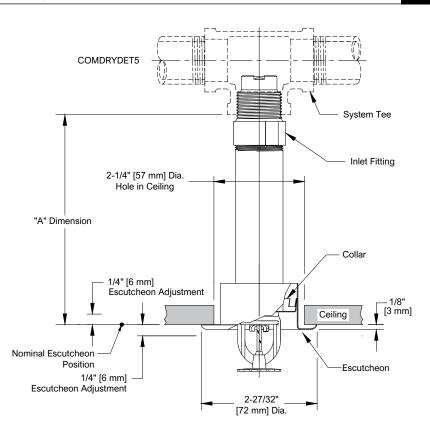
"All D'	T	T D. (1			
"A" Dimension in (mm)	Temperature Classification	Temperature Rating °F (°C)	Glass Bulb Color	Approvals	Sprinkler Guard
31/2" to 48" (89mm to 1219mm) in 1/4" (6mm) increments for 1" connections or 3½" to 36" (89mm to 914mm) in 1/4" (6mm) increments for 3/4" connections.	Ordinary	155°F (68°C)	Red		
	Intermediate	175°F (79°C)	Yellow	cULus FM	
	Intermediate	200°F (93°C)	Green		N/A
	High	286°F (141°C)	Blue	cULus	



Note: Standard inlet fitting threads are 1" NPT or ISO7-R1. Inlet fitting is also available with 3/4" NPT and ISO-R3/4 threads for replacement of existing sprinklers (cULus Listed only).

Model F3QR56 Dry Pendent Sprinkler: F1 Escutcheon

Figure 5



Finish Combinations: F1 Recessed			
Sprinkler	Escutcheon(2)(3)		
Bronze	Brass		
Chrome	Chrome		
White Polyester ⁽¹⁾	White Polyester		
Black Polyester ⁽¹⁾	Black Polyester		
Custom Color Polyester ⁽¹⁾	Custom Color Polyester		
Electroless Nickel PTFE(1)(4)	Stainless Steel		

Notes:

- 1. UL Listed as Corrosion Resistant.
- 2. Escutcheons do not carry corrosion resistant listings.
- 3. Base material is cold rolled steel unless noted.

Table F

Model F3QR56 Dry Pendent: No Escutcheon - SIN R5714

т.	h		C
Ia	v	ю	u

Order Dimension in (mm)	Temperature Classification	Temperature Rating °F (°C)	Glass Bulb Color	Approvals	Sprinkler Guard
5" to 48" (127mm	Ordinary	155°F (68°C)	Red		
to 1219mm) in 1/4" (6mm) increments for 1" connections or	Intermediate	175°F (79°C)	Yellow	cULus	N/A
5" to 36" (127mm to 914mm) in 1/4" (6mm) increments for 3/4"	Intermediate	200°F (93°C)	Green	FM	IWA
connections.	High	286°F (141°C)	Blue		



Note: Standard inlet fitting threads are 1" NPT or ISO7-R1. Inlet fitting is also available with 3/4" NPT and ISO-R3/4 threads for replacement of existing sprinklers (cULus Listed only).

Model F3QR56 Dry Pendent Sprinkler: No Escutcheon

Figure 6

	System Fitting
	Inlet Fitting
Ordering Dimension	COMDRYDET_NOCAN_PEND
<u> </u>	1-5/8" [41mm] Ref.

Note: Customer is responsible for determining the correct deflector distance from the ceiling or structure above.

Available Finishes: No Escutcheon			
Sprinkler			
Bronze			
Chrome			



Model F3QR56 Dry Horizontal Sidewall: Standard Escutcheon - SIN R5734

Temperature Rating

°F (°C)

155°F (68°C)

175°F (79°C)

200°F (93°C)

286°F (141°C)

Temperature

Classification

Ordinary

Intermediate

High

"A" Dimension

in (mm)

2" to 48" (51mm to 1219mm) in 1/4" (6mm)

increments for 1"

connections or 2"

to 36" (51mm to 914mm)

in 1/4" (6mm) increments for 3/4" connections

		Table H	
Approvals	Sp	orinkler Guard	
cULus (Light Hazard Only) FM (HC-1 Only)		C-2 (FM Only)	



Note: Standard inlet fitting threads are 1" NPT or ISO7-R1. Inlet fitting is also available with 3/4" NPT and ISO-R3/4 threads for replacement of existing sprinklers (cULus Listed only).

Glass Bulb Color

Red

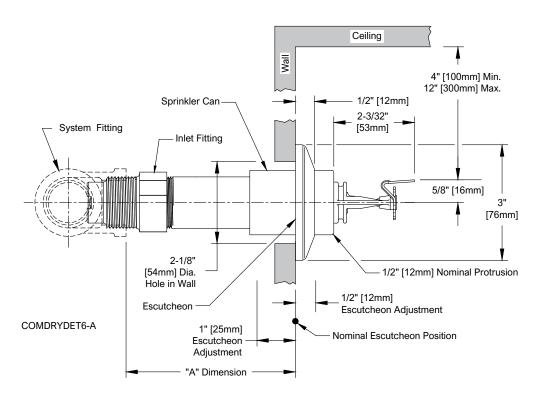
Yellow

Green

Blue

Model F3QR56 Dry Horizontal Sidewall: Standard Escutcheon

Figure 7



Note: The sprinkler can protrude 1/2" when escutcheon is in nominal position. Escutcheon adjustment provides -1/2" (-12mm) to +1" (25mm) "A" dimension adjustment range.

Finish Combinations: Standard Escutcheon			
Sprinkler	Escutcheon(2)(3)		
Bronze	Polished Stainless		
Bronze	Laquered Brass		
Chrome	Polished Stainless		
White Polyester(1)	White Polyester		
Black Polyester(1)	Black Polyester		
Custom Color Polyester ⁽¹⁾	Custom Color Polyester		
Electroless Nickel PTFE(1)(4)	Polished Stainless		
·	·		

Notes:

- UL Listed as Corrosion Resistant.
- Escutcheons do not carry corrosion resistant listings.
- Base material is 316 stainless steel unless noted.
- FM Approved as Corrosion Resistant.



Model F3QR56 Dry Horizontal Sidewall: HB Escutcheon - SIN R5734

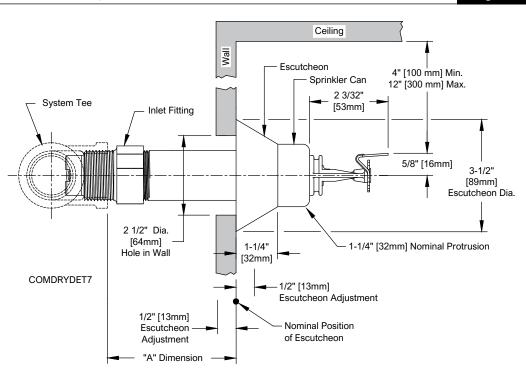
Model F3QR56 Dry Horizontal Sidewall: HB Escutcheon - SIN R5734					Table I
"A" Dimension in (mm)	Temperature Classification	Temperature Rating °F (°C)	Glass Bulb Color	Approvals	Sprinkler Guard
3 ¹ / ₂ " to 48" (89mm	Ordinary	155°F (68°C)	Red		
to 1219mm) in 1/4" (6mm) increments for 1" connections or	Lata and Pata	175°F (79°C)	Yellow	cULus (Light Hazard Only)	C-2
3½" to 36" (89mm to 914mm) in 1/4" (6mm) increments for 3/4"	Intermediate	200°F (93°C)	Green	FM (HC-1 Only)	(FM Only)
connections	High	286°F (141°C)	Blue		



Note: Standard inlet fitting threads are 1" NPT or ISO7-R1. Inlet fitting is also available with 3/4" NPT and ISO-R3/4 threads for replacement of existing sprinklers (cULus Listed only).

Model F3QR56 Dry Horizontal Sidewall: HB Escutcheon





Finish Combinations: HB Escutcheon			
Sprinkler	Escutcheon(2)(3)		
Bronze	Chrome		
Chrome	Chrome		
White Polyester ⁽¹⁾	White Polyester		
Black Polyester ⁽¹⁾	Black Polyester		
Custom Color Polyester ⁽¹⁾	Custom Color Polyester		
Electroless Nickel PTFE ⁽¹⁾⁽⁴⁾	Stainless Steel		

Notes:

- UL Listed as Corrosion Resistant.
- Escutcheons do not carry corrosion resistant listings.
- Base material is cold rolled steel unless noted.
- FM Approved as Corrosion Resistant.

Note: The sprinkler can protrudes 11/4" when escutcheon is in nominal position. Escutcheon adjustment provides -½" (-12.7mm) to +½" (+12.7mm) "A" dimension adjustment range.



Model F3QR56 Dry Horizontal Sidewall: FP Escutcheon - SIN R5734

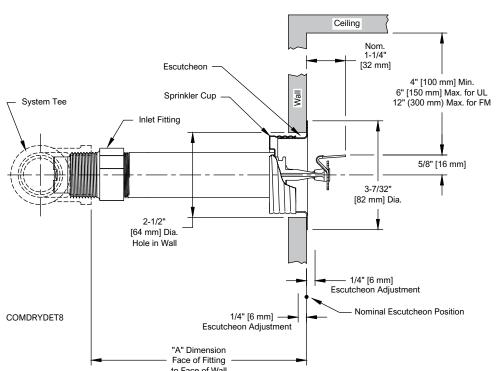
Model F3QR56 Dry Horizontal Sidewall: FP Escutcheon - SIN R5734				Table J	
"A" Dimension in (mm)	Temperature Classification	Temperature Rating °F (°C)	Glass Bulb Color	Approvals	Sprinkler Guard
3 ¹ / ₂ " to 48" (89mm	Ordinary	155°F (68°C)	Red		
to 1219mm) in 1/4" (6mm) increments for 1"	Intermediate	175°F (79°C)	Yellow	cULus (Light Hazard Only)	N/A
3½" to 36" (89mm to 914mm) in 1/4" (6mm) increments for 3/4"	mermediate	200°F (93°C)	Green	FM (HC-1 Only)	N/A
connections	High	286°F (141°C)	Blue		



Note: Standard inlet fitting threads are 1" NPT or ISO7-R1. Inlet fitting is also available with 3/4" NPT and ISO-R3/4 threads for replacement of existing sprinklers (cULus Listed only).

Model F3QR56 Dry Horizontal Sidewall: FP Escutcheon

Figure 9



-	"A" Dimension ————————————————————————————————————		
	F3QR56 Dry Horizontal S pressurized with respect	Sidewall sprinkler with the Model FP es	cutcheon in
Bulletin 157			

Finish Combinations: FP Recessed			
Sprinkler ⁽¹⁾	Escutcheon(3)(4)		
Bronze	Brass		
Chrome	Chrome		
White Polyester ⁽²⁾	White Polyester		
Black Polyester ⁽²⁾	Black Polyester		
Custom Color Polyester ⁽²⁾	Custom Color Polyester		
Electroless Nickel PTFE(2)(5)	Stainless Steel		

Notes:

- Cup for FP Recessed is unfinished galvanized steel except electroless nickel PTFE sprinklers which are provided with a stainless steel
- UL Listed as Corrosion Resistant.
- Escutcheons do not carry corrosion resistant listings.
- Base material is cold rolled steel unless noted.
- FM Approved as Corrosion Resistant.

Model F3QR56 Dry Horizontal Sidewall: F1 Escutcheon - SIN R5734

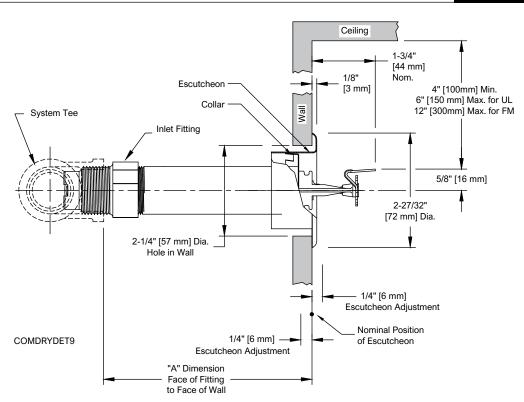
model rounded bry her	onizoniai oliowani. i i zoodionoon olivito o				Table IX
"A" Dimension in (mm)	Temperature Classification	Temperature Rating °F (°C)	Glass Bulb Color	Approvals	Sprinkler Guard
31/2" to 48" (89mm to 1219mm) in 1/4" (6mm) increments for 1" connections or 31/2" to 36" (89mm to 914mm) in 1/4" (6mm) increments for 3/4" connections	Ordinary	155°F (68°C)	Red	cULus (Light Hazard Only) FM (HC-1 Only)	N/A
	Intermediate	175°F (79°C)	Yellow		
		200°F (93°C)	Green		
	High	286°F (141°C)	Blue		



Note: Standard inlet fitting threads are 1" NPT or ISO7-R1. Inlet fitting is also available with 3/4" NPT and ISO-R3/4 threads for replacement of existing sprinklers (cULus Listed only).

Model F3QR56 Dry Horizontal Sidewall: F1 Escutcheon

Figure 10



Finish Combinations: F1 Recessed			
Sprinkler	Escutcheon ⁽²⁾⁽³⁾		
Bronze	Brass		
Chrome	Chrome		
White Polyester ⁽¹⁾	White Polyester		
Black Polyester ⁽¹⁾	Black Polyester		
Custom Color Polyester ⁽¹⁾	Custom Color Polyester		
Electroless Nickel PTFE ⁽¹⁾⁽⁴⁾	Stainless Steel		

Notes:

- 1. UL Listed as Corrosion Resistant.
- 2. Escutcheons do not carry corrosion resistant listings.
- 3. Base material is cold rolled steel unless noted.

Table K



Model F3QR56 Dry Horizontal Sidewall: No Escutcheon - SIN R5734

|--|

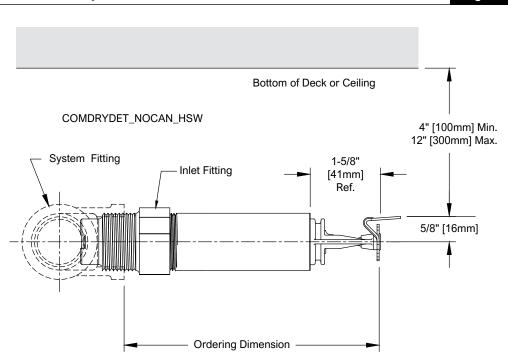
Model i odino bi y noi			-		Table L
Order Dimension in (mm)	Temperature Classification	Temperature Rating °F (°C)	Glass Bulb Color	Approvals	Sprinkler Guard
5" to 48" (127mm to 1219mm) in 1/4" (6mm) increments for 1" connections or 5" to 36" (127mm to 914mm) in 1/4" (6mm) increments for 3/4" connections	Ordinary	155°F (68°C)	Red		
	Intermediate	175°F (79°C)	Yellow	cULus (Light Hazard Only) FM (HC-1 Only)	N/A
		200°F (93°C)	Green		
	High	286°F (141°C)	Blue		



Note: Standard inlet fitting threads are 1" NPT or ISO7-R1. Inlet fitting is also available with 3/4" NPT and ISO-R3/4 threads for replacement of existing sprinklers (cULus Listed only).

Model F3QR56 Dry Horizontal Sidewall: No Escutcheon

Figure 11



Available Finishes: No Escutcheon		
Sprinkler		
Bronze		
Chrome		

Note: Customer is responsible for determining the correct distance from the wall to the sprinkler deflector.



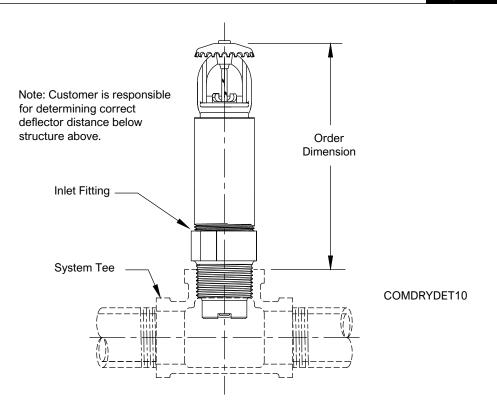
Model F3QR56 Dry Upright - SIN R5724

Model I odikoo bi y opi	ight - Ont No724				Table IVI
Order Dimension in (mm)	Temperature Classification	Temperature Rating °F (°C)	Glass Bulb Color	Approvals	Sprinkler Guard
	Ordinary	155°F (68°C)	Red	cULus	N/A
5" to 48" (127 mm to 1219 mm)	Intermediate	175°F (79°C)	Yellow		
		200°F (93°C)	Green		
	High	286°F (141°C)	Blue		



Model F3QR56 Dry Upright Sprinkler

Figure 12



Finish Combinations: Upright				
Sprinkler	Escutcheon			
Bronze	NA			
Electroless Nickel PTFE ⁽¹⁾	NA			

Notes:

1. UL Listed as Corrosion Resistant.

Table M



Installation (General)

Dry sprinklers connected to wet pipe systems must be installed as indicated in Figure 14 and as required by NFPA 13 with the Exposed Minimum Barrel Length located in a heated area.

Reliable Model F3QR56 dry sidewall sprinklers may be installed in ductile or malleable cast iron threaded tees, or CPVC tees and adapters upon verification that the sprinkler inlet fitting does not interfere with the interior of the fitting (see Figure 15).

DO NOT install Reliable Model F3QR56 dry sidewall sprinklers into elbows or couplings, welded outlets, mechanical tees, or gasket sealed CPVC fittings.

See Figure 16 for acceptable and unacceptable installation practices.

F3QR56 with Standard Escutcheon

Cut a 2-1/8" (54mm) diameter hole in the wall as shown in Fig. 1. Apply a PTFE based sealant to the sprinkler threads before installing into the fitting. Use the Model F3R installation wrench on the square boss to tighten the sprinkler until it is secured in the sprinkler fitting. Installation is completed by removing the orange glass bulb protector and sliding the escutcheon over the finished sleeve until tight to the finished surface.

F3QR56 with HB Escutcheon

Cut a 2-1/2" (64mm) diameter hole in the wall as shown in Fig. 2. Apply a PTFE based sealant to the sprinkler threads before installing into the fitting. Use the Model F3R installation wrench on the square boss to tighten the sprinkler until it is secured in the sprinkler fitting. Installation is completed by removing the orange glass bulb protector and sliding the skirt over the finished sleeve until tight to the finished suface.

F3QR56 with FP Recessed Escutcheon


Cut a 2-5/8" (67mm) diameter hole in the wall as shown in Fig. 3. Apply a PTFE based sealant to the sprinkler threads before installing into the fitting. Use the Model XLO2 installation wrench (see Fig. 13) on the square boss to tighten the sprinkler until it is secured in the sprinkler fitting. Installation is completed by removing the orange glass bulb protector and pushing (or threading) the FP escutcheon into the threaded cup. Final adjustment is made by turning the FP escutcheon clockwise until the flange makes full contact with the wall surface.

F3QR56 CCP Concealed Cover Plate

Cut a 2-5/8" (67mm) diameter hole in the wall as shown in Fig. 4. Apply a PTFE based sealant to the sprinkler threads before installing into the fitting. Use the Model XLO2 installation wrench (see Fig. 13) on the square boss to tighten the sprinkler until it is secured in the sprinkler fitting. Installation is completed by removing the orange glass bulb protector and pushing (or threading) the SWC cover plate into the threaded cup. Final adjustment is made by turning the cover plate clockwise until the cover plate flange makes full contact with the finished surface.

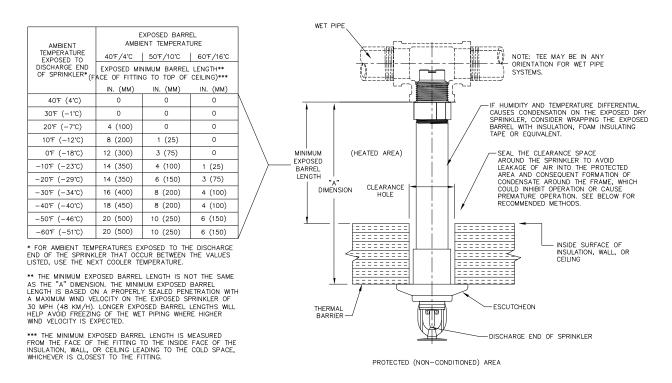
Note:

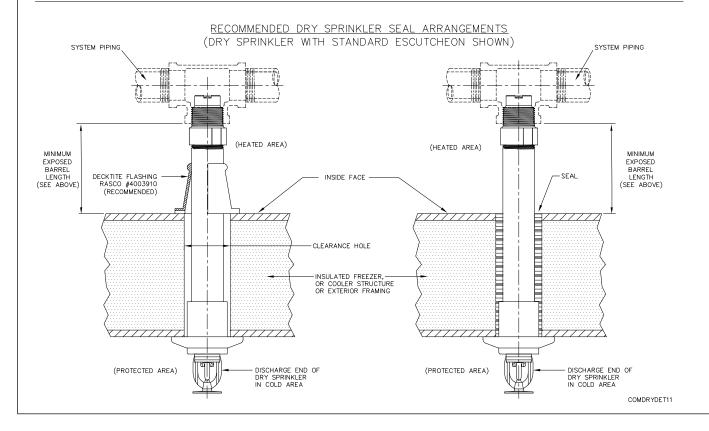
- The Model XLO2 installation wrench for recessed and concealed installations has a open side to accommodate the sprinkler deflector and can only be inserted in one way (see Figure 13). Care must be taken not to damage the deflector during installation.
- 2. Do not over-tighten sprinklers into fittings. It is recommended that Reliable dry sprinklers be installed using the wrench referenced in this bulletin. A pipe wrench may also be used to install dry sprinklers provided that it only engages the outer tube (steel pipe) of the assembly. Note that a pipe wrench will impart a large amount of torque into the final assembly. This torque will need to be matched or exceeded to remove the sprinkler at a later date. A leak free joint can normally be obtained by installing the sprinkler to a minimum torque of 22 ft-lb (30 N·m) after applying an appropriate thread sealant.
- 3. Glass bulb sprinklers have orange bulb protectors to minimize bulb damage during shipping, handling, and installation. Reliable installation wrenches are designed to install sprinklers while bulb protectors are in place. REMOVE THE PROTECTORS AT THE TIME THE SPRINKLER SYSTEM IS PLACED INTO SERVICE. Removal of the protectors before this time may leave the glass bulb vulnerable to damage. Remove protectors by undoing the clasp by hand. DO NOT USE TOOLS TO REMOVE THE PROTECTORS.
- 4. Do not remove the wax fillet in the gap between the cup that supports the bulb and the wrenching boss.



MINIMUM EXPOSED BARREL LENGTH WHEN CONNECTED TO WET PIPE SPRINKLER SYSTEM

NOTE: STANDARD DRY PENDENT IS SHOWN, HOWEVER, MINIMUM EXPOSED BARREL LENGTH APPLIES TO <u>ALL STYLES OF DRY SPRINKLERS</u> CONNECTED TO A WET PIPE SYSTEM.





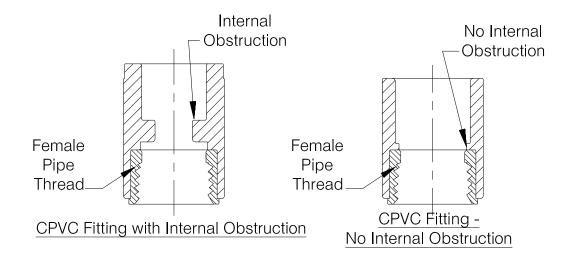
CAUTION

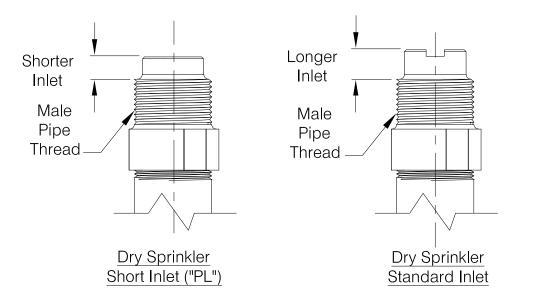
RELIABLE DRY SPRINKLERS MAY BE INSTALLED IN A LISTED CPVC SPRINKLER FITTING, ONLY UPON VERIFICATION THAT THE FITTING DOES NOT INTERFERE WITH THE SPRINKLER'S INLET.

Do not install dry sprinklers with standard inlets into CPVC fittings that have an internal obstruction; this will damage the sprinkler, the fitting, or both.

Short inlet ("PL") versions of Reliable dry sprinklers are available that may or may not be compatible with fittings having internal obstructions in existing installations. Sprinklers with the short inlet ("PL") should only be installed in CPVC fittings of wet-pipe systems.

In all cases, verify sprinkler and fitting dimensions prior to installation to avoid interference.

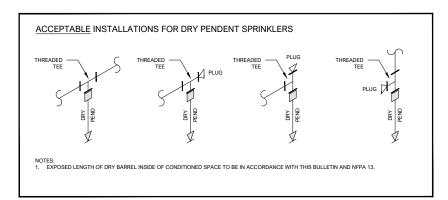


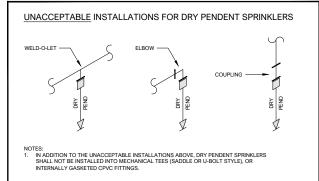


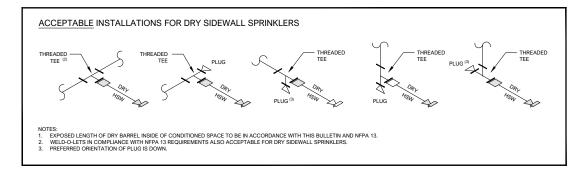
BE SURE TO ORDER THE CORRECT SPRINKLERS FOR YOUR APPLICATION

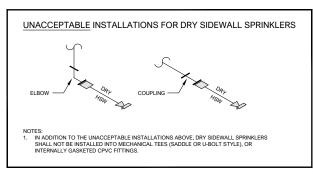
COMDRYDET2

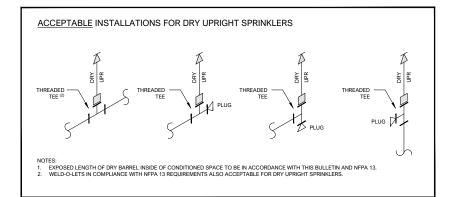


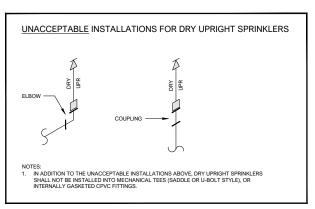




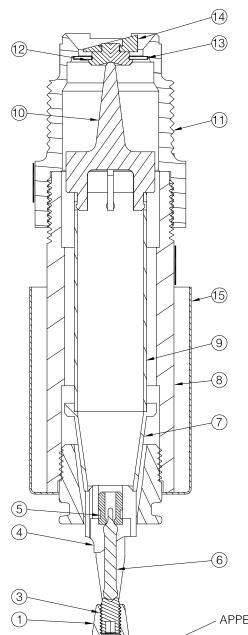








Material Specifications Figure 17



Item	Description	Material
1	Frame	UNS C83600 Brass
2	Deflector	UNS C51000 Bronze
3	Load Screw	UNS C22000 Brass
4	Seat Adapter	UNS C36000 Brass
5	Bulb Insert	UNS C31400 Copper
6	Glass Bulb	Glass/Glycerin Solution
7	Orifice Adapater	UNS C36000 Brass
8	Outer Tube	Galvanized Steel
9	Inner Tube	UNS C23000 Brass
10	Yoke	UNS C38000 Brass
11	Inlet	UNS C35330 Brass
12	Cap	UNS C54400 Brass
13	Spring Washer/Seal	PTFE Coated Beryllium Nickel
14	Flip Disk	UNS C54400 Brass
15	Can/Escutcheon	Varies (Not used on all models)

NOTE: PIPE WRENCH MAY ONLY BE USED ON OUTER STEEL BARREL OF SPRINKLER

COMDRYDET13

APPEARANCE OF DEFLECTOR WILL VARY DEPENDING ON MODEL

Wrench Options



F3R Wrench (Standard, HB, and No Escutcheon trims)



XLO2 Wrench (FP Recessed, F1 Recessed, and CCP trims)

Maintenance

Reliable Model F3QR56 series sprinklers should be inspected and the sprinkler system maintained in accordance with NFPA 25, as well as the requirements of any Authorities Having Jurisdiction. Prior to installation, sprinklers should remain in the original cartons and packaging until used. This will minimize the potential for damage to sprinklers that could cause improper operation or non-operation.

Do not clean sprinklers with soap and water, ammonia liquid or any other cleaning fluids. Remove dust by gentle vacuuming without touching the sprinkler.

Replace any sprinkler which has been painted (other than factory applied). A stock of spare sprinklers should be maintained to allow quick replacement of damaged or operated sprinklers. Failure to properly maintain sprinklers may result in inadvertent operation or non-operation during a fire event.

Guarantee

For the Reliable Automatic Sprinkler Co., Inc. guarantee, terms, and conditions, visit www.reliablesprinkler.com.

Patents

US Patent No. 7,841,418

Ordering Information

Specify:

Model F3QR56 Dry Sprinkler

- Upright
- Pendent
- Horizontal Sidewall

Trim Style

- Standard Escutcheon
- HB Escutcheon
- FP Recessed Escutcheon
- F1 Recessed Escutcheon
- CCP Cover Plate (Pendent only)
- No Escutcheon

Temperature Rating

 See available temperatures (depending on trim style and approvals) on pages 2-13

Finish

 See available finish combinations (depending on trim style and approvals) on pages 2-13

Length

- For dry pendent and sidewall sprinklers with trim, "A" dimension is measured from face of fitting to face of finished ceiling or wall in 1/4" (6mm) increments.
- For dry upright sprinklers and sprinklers with no trim, order dimension is from face of fitting to deflector in 1/4" (6mm) increments.

Notes:

 Lengths are based upon a normally gauged pipe thread "make-up" of .60 inch (15mm) per ANSI B2.1 (approximately 7-1/2 threads).

Installation Wrench

- Model F3R (Standard, HB, and No Escutcheon trims)
- Model XLO2 (FP Recessed, F1 Recessed & CCP trims)

